| Surname       | Centre<br>Number | Candidate<br>Number |
|---------------|------------------|---------------------|
| First name(s) |                  | 2                   |



# **GCE A LEVEL**





A410U30-1

# THURSDAY, 23 JUNE 2022 - MORNING

# CHEMISTRY – A level component 3 Chemistry in Practice

1 hour 15 minutes

| For Examiner's use only |                 |                 |  |  |
|-------------------------|-----------------|-----------------|--|--|
| Question                | Maximum<br>Mark | Mark<br>Awarded |  |  |
| 1.                      | 14              |                 |  |  |
| 2.                      | 15              |                 |  |  |
| 3.                      | 11              |                 |  |  |
| 4.                      | 13              |                 |  |  |
| 5.                      | 7               |                 |  |  |
| Total                   | 60              |                 |  |  |

### **ADDITIONAL MATERIALS**

In addition to this examination paper, you will need a:

- · calculator;
- Data Booklet supplied by WJEC.

## **INSTRUCTIONS TO CANDIDATES**

Use black ink or black ball-point pen. Do not use gel pen or correction fluid. You may use a pencil for graphs and diagrams only.

Write your name, centre number and candidate number in the spaces at the top of this page. Answer **all** questions.

Write your answers in the spaces provided in this booklet. If you run out of space, use the additional page(s) at the back of the booklet, taking care to number the question(s) correctly.

## INFORMATION FOR CANDIDATES

The number of marks is given in brackets at the end of each question or part-question.

The maximum mark for this paper is 60.

Your answers must be relevant and must make full use of the information given to be awarded full marks for a question.

The assessment of the quality of extended response (QER) will take place in Q.4(b)(i)



# Answer all questions.

 A student was given four sets of compounds as shown below. He was asked to carry out a chemical test on each set of compounds that would allow him to distinguish between the compounds within each set.

For each set of compounds:

- Describe **one** chemical test the student could use. You may use the same reagents for more than one set.
- Give the **relevant observations** that would allow the student to distinguish between the compounds.
- Give an equation for **one** reaction that gives an observable change. State symbols are not required. [14]

|               |   | Set 1             |
|---------------|---|-------------------|
| Solutions of  | Α | barium nitrate    |
|               | В | aluminium nitrate |
|               | С | magnesium nitrate |
| Chemical test |   |                   |
|               |   |                   |
| Observations  |   |                   |
| Equation      |   |                   |

|               |   |             | Set 2 |  |  |
|---------------|---|-------------|-------|--|--|
| Solutions of  | D | phenol      |       |  |  |
|               | E | ethanol     |       |  |  |
|               | F | cyclohexene |       |  |  |
| Chemical test |   |             |       |  |  |
| Observations  |   |             |       |  |  |
| Equation      |   |             |       |  |  |



© WJEC CBAC Ltd.

PMT

| Set 3   |
|---|
| G chlorobenzene, C <sub>6</sub> H <sub>5</sub> Cl   |
| <b>H</b> (chloromethyl)benzene, C <sub>6</sub> H <sub>5</sub> CH <sub>2</sub> Cl  |
|   |
|   |
|   |
|   |
| Set 4   |
| <ul> <li>I methyl ethanoate, CH<sub>3</sub>COOCH<sub>3</sub></li> <li>J ethanamide, CH<sub>3</sub>CONH<sub>2</sub></li> </ul> |
|   |

|               | Set 4   |
|---------------|---|
| Solutions of  | <ul> <li>I methyl ethanoate, CH<sub>3</sub>COOCH<sub>3</sub></li> <li>J ethanamide, CH<sub>3</sub>CONH<sub>2</sub></li> </ul> |
| Chemical test |   |
| Observations  |   |
| Equation      |   |

14



2. The percentage purity of a sample of powdered magnesium hydroxide was determined by a back titration as follows.

| Ξха | miner |
|-----|-------|
| 0   | nly   |

| Step | Method  |
|------|---|
| 1    | 2.762 g of a sample of powdered magnesium hydroxide was transferred into a 250 cm <sup>3</sup> beaker, and approximately 200 cm <sup>3</sup> of 0.460 mol dm <sup>-3</sup> hydrochloric acid added.   |
|      | The solution was warmed gently and stirred until the powder had all reacted.  |
| 2    | This solution was transferred quantitatively into a 250 cm <sup>3</sup> volumetric flask and <b>made up to the mark with more of the same hydrochloric acid</b> . The flask was shaken well to ensure the solution was homogeneous.                             |
|      | The solution was labelled as solution <b>W</b> .  |
| 3    | A burette was prepared by rinsing twice with an appropriate solution before filling with 0.148 mol dm <sup>-3</sup> aqueous sodium hydroxide.   |
|      | The initial burette reading was taken.  |
| 4    | 25.0 cm <sup>3</sup> of solution <b>W</b> was transferred into a conical flask and 3–4 drops of phenolphthalein indicator added. The excess hydrochloric acid present was titrated with the sodium hydroxide until the solution turned a permanent pink colour. |
|      | The volume of sodium hydroxide used was recorded.   |
| 5    | The titration was repeated until concordant volumes of sodium hydroxide were obtained.  |

(a) Give the equation for the reaction of magnesium hydroxide with hydrochloric acid (step 1). [1]



PMT

| u |
|---|
| c |
|   |
|   |

| (b) | (i)      | Describe how the solution was transferred quantitatively into the volumetric flas (step 2). | k<br>[1] |
|-----|----------|---|----------|
|     |          |   |          |
|     | (ii)<br> | State why the solution is transferred in this way.  | [1]      |
| (c) | (i)      | Identify the appropriate solution with which to rinse the burette (step 3).                 | [1]      |
|     | (ii)     | Complete the results table below and use the concordant results to calculate th mean titre. | e<br>[3] |

| Volume of<br>NaOH(aq)                   | Titration<br>1 | Titration<br>2 | Titration<br>3 | Titration<br>4 | Titration<br>5 |
|---|----------------|----------------|----------------|----------------|----------------|
| Initial burette reading/cm <sup>3</sup> | 2.90           | 0.55           |                | 21.90          | 0.90           |
| Final burette reading/cm <sup>3</sup>   | 25.95          |                | 28.00          | 43.85          |                |
| Titre/cm <sup>3</sup>                   |                | 22.70          | 21.85          |                | 21.90          |

 $\label{eq:mean_model} \text{Mean titre} = \dots \\ \text{cm}^3$ 



|     |              |  | □Examine |
|-----|--------------|--|----------|
| (d) | (i)          | Calculate the number of moles of excess hydrochloric acid in 250 cm <sup>3</sup> of solution <b>W</b> . [2]                                  | only     |
|     |              |  |          |
|     |              | Number of moles of excess HCI = mol  |          |
|     | (ii)         | Calculate the number of moles of hydrochloric acid that reacted with the powdered magnesium hydroxide. [2]                                   |          |
|     |              |  |          |
|     |              | Number of moles of HCl that reacted = mol  | I        |
|     | (iii)        | Calculate the percentage purity of the sample of powdered magnesium hydroxide. [2]   |          |
|     |              |  |          |
|     |              | Percentage purity = %  | ,        |
| (e) | The          | actual percentage purity is 80.3%.   |          |
|     | Sug<br>givin | gest the name of a contaminant that would prevent this experimental analysis from ng an accurate percentage purity. Explain your answer. [2] |          |
|     |              |  |          |
|     |              |  |          |
|     |              |  | 15       |



**PMT** 

2KHCO<sub>3</sub>(s) 
$$\longrightarrow$$
 K<sub>2</sub>CO<sub>3</sub>(s) + CO<sub>2</sub>(g) + H<sub>2</sub>O(g)  $\Delta H_1$ 

It is not possible to measure the enthalpy change for this reaction directly. However, it is possible to measure accurately the enthalpy changes for the following two reactions in a school laboratory.

$$KHCO_3(s) + HCI(aq) \longrightarrow KCI(aq) + CO_2(g) + H_2O(I)$$
  $\Delta H_2$ 

$$K_2CO_3(s)$$
 + 2HCl(aq)  $\longrightarrow$  2KCl(aq) + CO<sub>2</sub>(g) + H<sub>2</sub>O(l)  $\Delta H_2$ 

These enthalpy values can then be used to calculate  $\Delta H_1$  using Hess's Law.

Part 1: Enthalpy change of reaction of potassium carbonate ( $\Delta H_3$ )

In an experiment to determine  $\Delta H_3$ , a student used 30.0 cm<sup>3</sup> of 2.00 mol dm<sup>-3</sup> hydrochloric acid and 2.29 g of powdered anhydrous potassium carbonate.

(a) Outline a method to determine the temperature change during the reaction. [2]

(b) If the student calculated the enthalpy change  $\Delta H_3$  to be  $-43.2\,\mathrm{kJ\,mol^{-1}}$ , calculate the change in temperature. You can assume that the acid is in excess. [2]

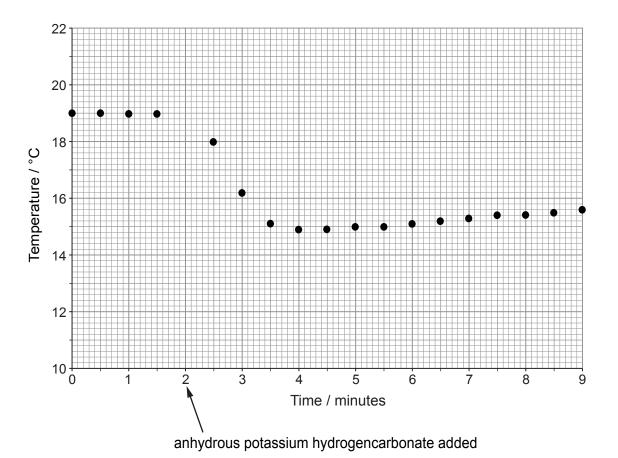
Change in temperature = .....°C



Part 2: Enthalpy change of reaction of potassium hydrogenearbonate ( $\Delta H_2$ )

A similar experiment was used to determine  $\Delta H_2$ , using 30.0 cm<sup>3</sup> of hydrochloric acid (an excess) and 4.03 g of anhydrous potassium hydrogencarbonate.

The resulting temperature/time plot is given below.



(c) Determine the maximum temperature change by drawing appropriate lines to complete the graph. [2]

$$\Delta T =$$
 .....°C

(d) Calculate the molar enthalpy change of reaction,  $\Delta H_2$ . [2]

$$\Delta H_2 = \dots kJ \, \text{mol}^{-1}$$



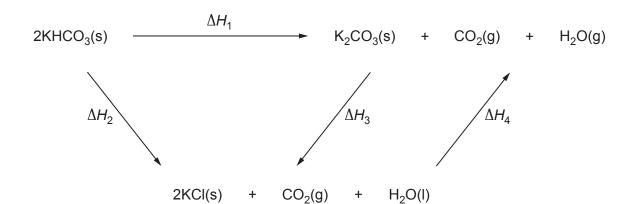
**PMT** 

Part 3: Enthalpy change of thermal decomposition of potassium hydrogencarbonate ( $\Delta H_1$ )

(e) The enthalpy of vaporisation of water,  $\Delta H_4$ , is 40.8 kJ mol<sup>-1</sup>.

$$H_2O(I) \longrightarrow H_2O(g)$$
  $\Delta H_4$ 

Use the Hess's cycle shown below, and the values of  $\Delta H_2$ ,  $\Delta H_3$  and  $\Delta H_4$ , to calculate the value of the standard enthalpy change of thermal decomposition of potassium hydrogencarbonate,  $\Delta H_1$ . [2]



$$\Delta H_1 = \dots kJ \, \text{mol}^{-1}$$

(f) Suggest **one** reason why the enthalpy change for this reaction cannot be determined directly by calorimetry. [1]

11

09

© WJEC CBAC Ltd. (A410U30-1)

Turn over.

# **BLANK PAGE**

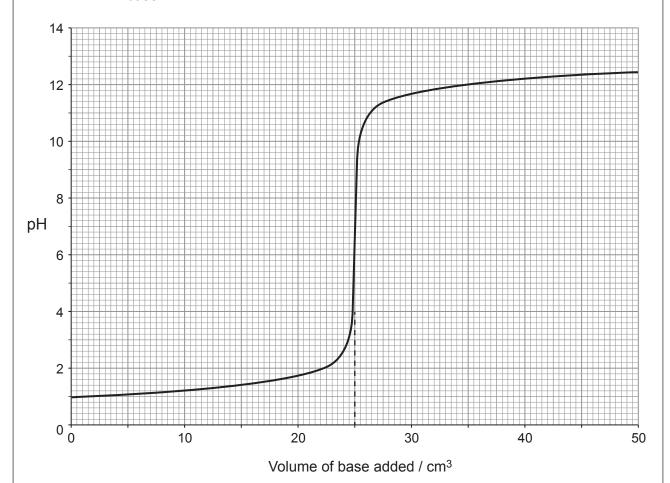
# PLEASE DO NOT WRITE ON THIS PAGE



|    |     |   | ⊺Exai |
|----|-----|---|-------|
| 4. | (a) | The indicator thymol blue, which can be represented by the formula H Ind, is a weak acid.   | OI    |
|    |     | It dissociates in solution and has a $pK_a$ value of 8.9.   |       |
|    |     | $H \operatorname{Ind}(aq) \longrightarrow H^{+}(aq) + \operatorname{Ind}^{-}(aq)$   |       |
|    |     | yellow blue   |       |
|    |     | In an acid-base titration sodium hydroxide is added from a burette using thymol blue as an indicator. State the colour change that will occur, giving a reason for your answer. [2] |       |
|    |     |   |       |
|    |     |   |       |
|    |     |   |       |
|    |     |   |       |
|    |     |   |       |
|    |     |   |       |
|    |     |   |       |
|    |     |   |       |
|    |     |   |       |
|    |     |   |       |
|    |     |   |       |
|    |     |   |       |
|    |     |   |       |
|    |     |   |       |



(b) (i) The following curve shows how the pH changes during the titration of a 0.10 mol dm<sup>-3</sup> solution of a strong acid against a 0.10 mol dm<sup>-3</sup> solution of a strong base.

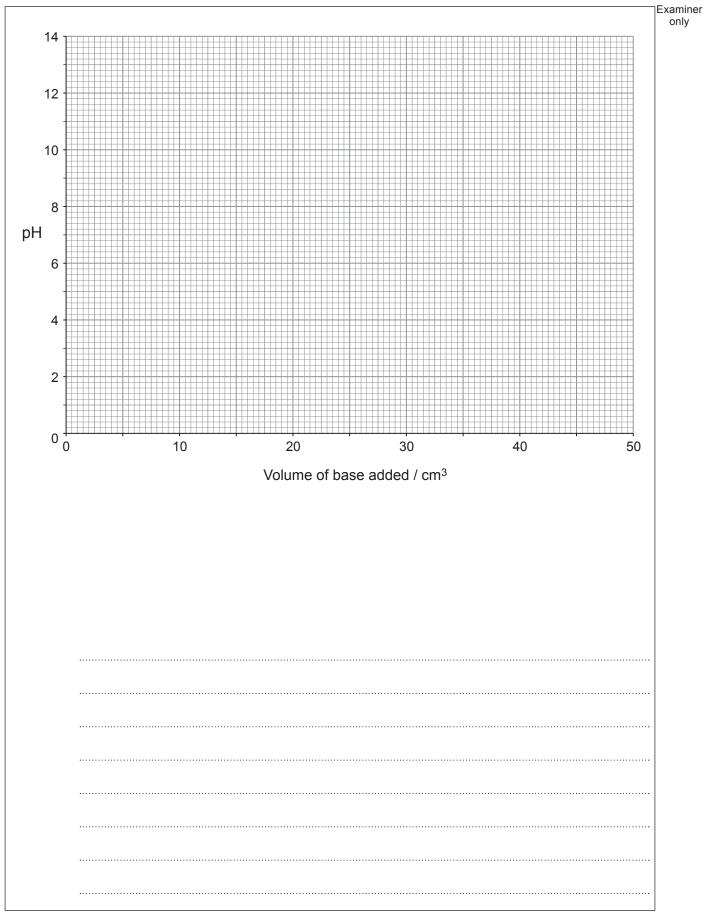


Draw the titration curve obtained when  $50.0\,\mathrm{cm^3}$  of a  $0.10\,\mathrm{mol\,dm^{-3}}$  solution of a strong base is added gradually to  $25.0\,\mathrm{cm^3}$  of a  $0.10\,\mathrm{mol\,dm^{-3}}$  solution of a weak acid.

The weak acid has a  $K_a$  value of  $1.80 \times 10^{-5} \, \mathrm{mol \, dm^{-3}}$  at  $298 \, \mathrm{K}$ .

Give the pH values at key points during the titration and explain their significance. [6 QER]







|                    | (ii)  | Fron | n the t | table<br>g bas | below,<br>e titrati | sugg<br>on. E | jest an a<br>Explain y | appro<br>your | opriate<br>answer | indica | ator to | use ir | n this v | veak | [1] | Examine<br>only |
|--------------------|-------|------|---------|----------------|---------------------|---------------|------------------------|---------------|-------------------|--------|---------|--------|----------|------|-----|-----------------|
| рН                 | 0     | 1    | 2       | 3              | 4                   | 5             | 6                      | 7             | 8                 | 9      | 10      | 11     | 12       | 13   | 14  |                 |
| Indicator <b>A</b> |       |      |         |                | red                 |               | yellow                 |               |                   |        |         |        |          |      |     |                 |
| Indicator <b>B</b> |       |      |         |                |                     |               | yellow                 |               | blue              |        |         |        |          |      |     |                 |
| Indicator <b>C</b> |       |      |         |                |                     |               |                        |               | colour            | less   | red     |        |          |      |     |                 |
|                    |       |      |         |                |                     |               |                        |               |                   |        |         |        |          |      |     |                 |
|                    | ••••• |      |         |                |                     |               |                        |               |                   |        |         |        |          |      |     |                 |
|                    |       |      |         |                |                     |               |                        |               |                   |        |         |        |          |      |     |                 |
|                    |       |      |         |                |                     |               |                        |               |                   |        |         |        |          |      |     |                 |
|                    |       |      |         |                |                     |               |                        |               |                   |        |         |        |          |      |     |                 |
|                    |       |      |         |                |                     |               |                        |               |                   |        |         |        |          |      |     |                 |
|                    |       |      |         |                |                     |               |                        |               |                   |        |         |        |          |      |     |                 |
|                    |       |      |         |                |                     |               |                        |               |                   |        |         |        |          |      |     |                 |
|                    |       |      |         |                |                     |               |                        |               |                   |        |         |        |          |      |     |                 |
|                    |       |      |         |                |                     |               |                        |               |                   |        |         |        |          |      |     |                 |
|                    |       |      |         |                |                     |               |                        |               |                   |        |         |        |          |      |     |                 |
|                    |       |      |         |                |                     |               |                        |               |                   |        |         |        |          |      |     |                 |
|                    |       |      |         |                |                     |               |                        |               |                   |        |         |        |          |      |     |                 |
|                    |       |      |         |                |                     |               |                        |               |                   |        |         |        |          |      |     |                 |



| (c) | An aqueous buffer was made by mixing 250 cm <sup>3</sup> of 0.262 mol dm <sup>-3</sup> sodium propanoate |
|-----|--|
|     | and 500 cm <sup>3</sup> of 0.150 mol dm <sup>-3</sup> propanoic acid at 298 K.                           |

( $K_a$  for propanoic acid =  $1.34 \times 10^{-5} \, \text{mol dm}^{-3}$  at 298 K)

(i) State the function of the sodium propanoate in the buffer solution. [1]

(ii) Calculate the pH of the buffer solution at 298 K. [3]

pH = .....

13



| 5. | Malonic acid was first obtained in 1858 by the oxidation of malic acid, which is found in unriport |
|----|--|
|    | apples.  |

malonic acid

| (a) | Give the systematic name of malonic acid. | [1] |
|-----|---|-----|
|     |   |     |



© WJEC CBAC Ltd.

(A410U30-1)

|            | 17  |               |
|------------|---|---------------|
| (b)        | Both malonic acid and compound <b>X</b> have the same molecular formula. Some of the properties of compound <b>X</b> are given below.   | Exami<br>only |
|            | Compound <b>X</b> does <b>not</b> show optical or geometric isomerism.  |               |
|            | <ul> <li>The simplified <sup>1</sup>H NMR spectrum of compound X shows three separate peaks in<br/>the area ratio 1:1:2.</li> </ul>   |               |
|            | <ul> <li>A solution, containing 0.704 g of compound X, on reaction with excess sodium<br/>carbonate, gives 83.0 cm<sup>3</sup> of a colourless gas at 25°C and 1 atm pressure.</li> </ul> |               |
|            | Compound <b>X</b> does <b>not</b> react with 2,4-DNPH.  |               |
|            | <ul> <li>Compound X decolourises aqueous bromine to form compound Y which has a<br/>chiral carbon.</li> </ul>   |               |
|            | Use <b>all</b> the information to identify and give the structures of compound <b>X</b> and compound <b>Y</b> . Show the chiral carbon in compound <b>Y</b> . [6]                         |               |
|            |   |               |
|            |   |               |
|            |   |               |
|            |   |               |
|            |   |               |
|            |   |               |
|            |   |               |
|            |   |               |
| ********** |   |               |
| •••••      |   |               |
|            |   |               |
|            |   |               |
|            |   |               |
|            |   |               |
|            |   |               |
| •••••      |   |               |
| •••••      |   |               |
|            |   |               |
|            | END OF PAPER  | 7             |



Turn over. © WJEC CBAC Ltd. (A410U30-1)

ner

| Question number | Additional page, if required. Write the question number(s) in the left-hand margin. | Examiner only |
|-----------------|---|---------------|
|                 |   |               |
|                 |   |               |
|                 |   |               |
|                 |   |               |
|                 |   |               |
|                 |   |               |
|                 |   |               |
|                 |   |               |
|                 |   |               |
|                 |   |               |
|                 |   |               |
|                 |   |               |
|                 |   |               |
|                 |   |               |
|                 |   |               |
|                 |   |               |
|                 |   |               |
|                 |   |               |
|                 |   |               |
|                 |   |               |
|                 |   |               |
|                 |   |               |
|                 |   |               |
|                 |   |               |
|                 |   |               |
|                 |   |               |
|                 |   |               |
|                 |   |               |
|                 |   |               |



| Question number | Additional page, if required. Write the question number(s) in the left-hand margin. | Examiner only |
|-----------------|---|---------------|
|                 |   | 1             |
|                 |   |               |
|                 |   |               |
|                 |   |               |
|                 |   |               |
|                 |   |               |
|                 |   |               |
|                 |   |               |
|                 |   |               |
|                 |   |               |
|                 |   |               |
|                 |   |               |
|                 |   |               |
|                 |   |               |
|                 |   |               |
|                 |   |               |
|                 |   |               |
|                 |   |               |
|                 |   |               |
|                 |   |               |
|                 |   |               |
|                 |   |               |
|                 |   |               |
|                 |   |               |
|                 |   |               |
|                 |   |               |
|                 |   |               |
|                 |   |               |
|                 |   |               |
|                 |   |               |
|                 |   | 1             |
|                 |   | 1             |





# PLEASE DO NOT WRITE ON THIS PAGE





# **GCE A LEVEL**

A410U30-1A





# THURSDAY, 23 JUNE 2022 - MORNING

# CHEMISTRY - A level component 3 **Data Booklet**

Avogadro constant molar gas constant molar gas volume at 273 K and 1 atm molar gas volume at 298 K and 1 atm Planck constant speed of light density of water specific heat capacity of water ionic product of water at 298 K fundamental electronic charge

 $N_A = 6.02 \times 10^{23} \,\text{mol}^{-1}$   $R = 8.31 \,\text{J} \,\text{mol}^{-1} \,\text{K}^{-1}$  $V_m = 22.4 \, \text{dm}^3 \, \text{mol}^{-1}$  $V_m = 24.5 \text{ dm}^3 \text{ mol}^{-1}$   $h = 6.63 \times 10^{-34} \text{ Js}$  $c = 3.00 \times 10^8 \,\mathrm{ms}^{-1}$  $d = 1.00 \text{ g cm}^{-3}$   $c = 4.18 \text{ Jg}^{-1} \text{K}^{-1}$   $K_w = 1.00 \times 10^{-14} \text{ mol}^2 \text{dm}^{-6}$   $e = 1.60 \times 10^{-19} \text{ C}$ 

temperature (K) = temperature (°C) + 273

$$1 \,dm^3 = 1000 \,cm^3$$
  
 $1 \,m^3 = 1000 \,dm^3$   
 $1 \,tonne = 1000 \,kg$   
 $1 \,atm = 1.01 \times 10^5 \,Pa$ 

| Multiple         | Prefix | Symbol |
|------------------|--------|--------|
| 10 <sup>-9</sup> | nano   | n      |
| 10 <sup>-6</sup> | micro  | μ      |
| 10 <sup>-3</sup> | milli  | m      |

| Multiple        | Prefix | Symbol |
|-----------------|--------|--------|
| 10 <sup>3</sup> | kilo   | k      |
| 10 <sup>6</sup> | mega   | М      |
| 10 <sup>9</sup> | giga   | G      |

# Infrared absorption values

| Bond                    | Wavenumber/cm <sup>-1</sup> |
|-------------------------|-----------------------------|
| C-Br                    | 500 to 600                  |
| C-CI                    | 650 to 800                  |
| C - O                   | 1000 to 1300                |
| C = C                   | 1620 to 1670                |
| C = O                   | 1650 to 1750                |
| $C \equiv N$            | 2100 to 2250                |
| C-H                     | 2800 to 3100                |
| O — H (carboxylic acid) | 2500 to 3200 (very broad)   |
| O—H (alcohol / phenol)  | 3200 to 3550 (broad)        |
| N-H                     | 3300 to 3500                |

# $^{13}$ C NMR chemical shifts relative to TMS = 0

# Type of carbon Chemical shift, $\delta$ (ppm) 5 to 40 $\mathsf{R} - \begin{matrix} | \\ \mathsf{C} - \mathsf{CI} \quad \mathsf{or} \quad \mathsf{Br} \\ | \end{matrix}$ 10 to 70 $\begin{array}{c|c} R-C-C-C-\\ \parallel & \mid \\ O\end{array}$ 20 to 50 25 to 60 50 to 90 90 to 150 $R-C \equiv N$ 110 to 125 110 to 160 R — C — (carboxylic acid / ester) 160 to 185 0 R — C — (aldehyde / ketone) 190 to 220

<sup>1</sup>H NMR chemical shifts relative to TMS = 0

| Type of proton                      | Chemical shift, $\delta$ (ppm) |
|-------------------------------------|--------------------------------|
| $-CH_3$                             | 0.1 to 2.0                     |
| R-CH <sub>3</sub>                   | 0.9                            |
| R-CH <sub>2</sub> -R                | 1.3                            |
| $CH_3-C\equiv N$                    | 2.0                            |
| CH <sub>3</sub> -C                  | 2.0 to 2.5                     |
| $-CH_2-C$                           | 2.0 to 3.0                     |
| $\langle \bigcirc \rangle$ — $CH_3$ | 2.2 to 2.3                     |
| HC-Cl or HC-Br                      | 3.1 to 4.3                     |
| HC-O                                | 3.3 to 4.3                     |
| R-OH                                | 4.5 *                          |
| -C = CH                             | 4.5 to 6.3                     |
| -c = CH - CO                        | 5.8 to 6.5                     |
| CH=C                                | 6.5 to 7.5                     |
| $\leftarrow$ H                      | 6.5 to 8.0                     |
| ОН                                  | 7.0 *                          |
| R-C $H$ $R-C$ $O$ $OH$              | 9.8 *                          |
| R-COH                               | 11.0 *                         |

<sup>\*</sup>variable figure dependent on concentration and solvent

© WJEC CBAC Ltd. (A410U30-1A) Turn over.

# Ц

|                   | 0     | 00.4     | Helium 2        | 20.2<br>Ne                        |                     | .5 40.0                             | rine Argon            |   | ine Krypton        | 7 131<br>Xe                             | ne Xenon<br>3 54      | 0) (222) <b>t</b>          | tine Radon          |                |           | <b>^</b> | ٤                        | Γ                 |                      | E                    |
|-------------------|-------|----------|-----------------|-----------------------------------|---------------------|-------------------------------------|-----------------------|---|--------------------|---|-----------------------|----------------------------|---------------------|----------------|-----------|----------|--------------------------|-------------------|----------------------|----------------------|
|                   | 2 9   |          | p block         | 0 19.0 <b>T</b>                   | yen   Fluorine<br>9 |                                     | Sulfur Chlorine       | 0 79.9 Br                                     | Ä                  | 127 127 127 127 127 127 127 127 127 127 |                       | ium Astatine               |                     |                | 175       |          |                          | (257)<br>Lr       | Im Lawrendum<br>103  |                      |
|                   |       |          |                 | 16.0                              | en Oxygen           |                                     |                       | 79.0<br>Se                                    | nic Selenium<br>34 | 128<br>Te                               | iny   Tellurium<br>52 | (210)<br>Po                | uth Polonium<br>84  | _              |           | 173<br>Y | ≠                        | -                 | (254)<br>No          | Ž                    |
|                   | 2     |          |                 |                                   | Ĕ                   |                                     | on   Phosphorus<br>15 |   | um Arsenic<br>33   | Sb<br>Antimony<br>51                    | 209<br><b>Bi</b>      | d Bismuth<br>83            |                     |                | 169<br>Tm | F_       |                          | (256)<br>Md       | m Mendelevium<br>101 |                      |
|                   | 4     |          |                 | 12.0<br>C.0                       | n Carbon 6          | 28.1<br>Si                          | Silicon<br>14         | 72.6<br>Ge                                    | m Germanium<br>32  |   | m Tin<br>50           | 207<br><b>Pb</b>           | ım Lead             |                | 167<br>Fr | <u> </u> |                          | (253)<br>Fm       | m Fermium<br>100     |                      |
|                   | က     |          | V               | 10.8<br><b>B</b>                  | Boron<br>5          | 27.0<br><b>AI</b>                   | Aluminium 13          |   | Gallium<br>31      |   | um Indium<br>49       | 204<br>T                   | ıry Thallium<br>81  |                | 165<br>HO | Ĭ        |                          | (254)<br>Es       | ım Einsteinium<br>99 |                      |
| SLE               |       |          |                 |                                   |                     |                                     |                       |   | er Zinc<br>30      | 112 Cd                                  | er Cadmium<br>48      | 201<br>Hg                  | ≥                   |                | 163       | <u> </u> | -                        | (251)<br>Cf       | um Californium<br>98 |                      |
| HE PERIODIC TABLE | Group |          |                 |                                   |                     |                                     |                       | el Copper 29                                  |                    |   | 5 197                 | d Gold                     | f block             | 159<br>Th      |           | -        | ) (245)<br>B BK          | m Berkelium<br>97 |                      |                      |
|                   |       |          |                 |                                   |                     |                                     |                       | 9 58.7<br>Ni                                  | alt Nickel         |   | um Palladium<br>46    | 2<br>195                   | um Platinum<br>78   |                | ·         | 157      | <u>ගී</u>                | -                 | (247)<br>Cm          | um Curium<br>96      |
| PERI              |       |          |                 |                                   |                     | d block                             |                       | 8 58.9 CO | (153) (153) FI     | <u> </u>                                | -                     | (243) Am                   | ium Americium<br>95 |                |           |          |                          |                   |                      |                      |
| 뽀                 |       |          | Key<br>relative | mass                              | atomic<br>number    |                                     | block                 |   | lese Iron<br>26    |   | tium Ruthenium<br>44  | 190<br>Os                  | um Osmium<br>76     |                |           |          | Š                        | -                 | (242)<br>Pu          | ium Plutonium<br>94  |
| <b>—</b>          |       |          | Ā               | A <sub>r</sub> Symbol             | Name<br>Z           |                                     | þ                     | 54.9<br>Mn                                    | um Manganese<br>25 |   | um Technetium<br>43   | 186<br>Re                  | en Rhenium<br>75    |                |           | <u> </u> | -                        | (237)<br>Np       | Ž                    |                      |
|                   |       |          |                 |                                   |                     |                                     |                       | 52.0<br>Cr                                    | Jm Chromium<br>24  |   | m Molybdenum<br>42    | 184<br>W                   | Im Tungsten 74      |                |           | 44 Z     | Š Š                      | -                 | 238                  | um Uranium<br>92     |
|                   |       |          |                 |                                   |                     |                                     |                       |   | >                  |   | ım Niobium<br>41      |                            | m Tantalum<br>73    |                | F         | 4 d      | - Pa                     | -                 | (231)<br><b>Pa</b>   | m Protactinium<br>91 |
|                   |       |          |                 |                                   |                     |                                     |                       |   | m Titanium<br>22   |   | n Zirconium<br>40     | 179<br>Hf                  | m Hafnium<br>72     | <b>^</b>       |           | d 140    | 0                        |                   | 232<br>d Th          | Thorium 90           |
|                   |       | <b>^</b> |                 |                                   |                     |                                     |                       | -   | Scandium 21        | 88.9                                    | ا Yttrium<br>39       | 139<br><b>La</b>           | Lanthanum<br>57     | (227)<br>Ac •• |           | anthanoi | ► Lanthanoid<br>elements |                   | ▶ Actinoid           | elements             |
|                   | 7     | lock     |                 | 6.94 9.01 Li Be Lithium Beryllium |                     | 23.0 24.3 Na Ng Sodium Magnesium 11 |                       | 39.1 40.1 <b>K Ca</b> Potassium Calcium 20    |                    | 87.6<br>Sr<br>Strontium<br>38           |                       | <u> </u>                   | (226)<br><b>Ra</b>  | Radium<br>88   | <b>→</b>  | -        |                          | ^                 |                      |                      |
|                   | ~     | s block  | Hydrogen 1      |                                   |                     |                                     |                       |   |                    | 85.5 <b>Rb</b> Rubidium                 |                       | 133<br>Cs<br>Caesium<br>55 |                     | (223)          |           |          |                          |                   |                      |                      |
|                   |       | Period   | <del></del>     | ი ი                               |                     | 4 ك                                 |                       |   | 9                  |   | 7                     |                            |                     |                |           |          |                          |                   |                      |                      |
|                   |       | ш        |                 | © WJEC CBAC Ltd.                  |                     |                                     |                       | (A410U30-1A)                                  |                    |   |                       |                            |                     |                |           |          |                          |                   |                      |                      |